


# A product Line of Diodes Incorporated

FH Series Quartz Crystal Legacy NKS2 Series 2.5 x 2.0mm

# **Miniature Quartz Crystal Ceramic SMD**





2.5 x 2.0mm Ceramic SMD

### **Product Description**

The 4-pad FH Series seam seal devices incorporate a sub-miniature AT-cut crystal resonator housed in a standard 2.5 x 2.0mm ceramic package. These compact crystals are ideal for surface mounting in densely populated or small form-factor PCB applications.

### **Product Features**

- Rugged AT-cut crystal construction
- Miniature 2.5 x 2.0mm ceramic package
- Available on tape & reel; 8mm tape, 3000 units per reel
- Pb-free and RoHS/Green compliant

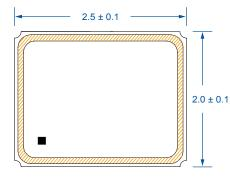
## **Typical Applications**

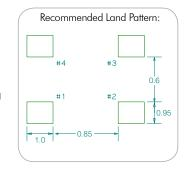
- Portable / Hand-held PCs
- PCMCIA Cards
- Notebook PC
- Bluetooth
- Wireless LAN
- UWB
- ZigBee
- USB
- GPS
- HDD

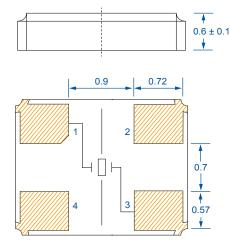
FH SERIES

GSM, CDMA, GPRS

### Package: (Scale: non; dimensions are in mm)



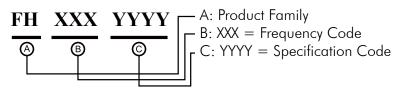




#### **Pin Functions:**

Pin	Function
1	Xtal
2	Case
3	Xtal
4	Case

#### **Part Ordering Information:**



Following the above format, Saronix-eCera part numbers will be assigned upon confirmation of exact customer requirements.

Shock: JESD22-B104 Condition B

Solvent Resistance: JESD22-B107

•Terminal Strength: MIL-STD-883 Method 2004

• Gross Test Leak: JESD22-A109, Condition C

• Fine Test Leak: JESD22-A109, Condition A1

•Insulation Resistance: 500 M $\Omega$  min (100 VDC)

Moisture Resistance: JESD22-A113

•Solderability: J-STD-002

•Vibration: JESD22-B103

devices (3 cycles max)

**Environmental** 

Mechanical



# A product Line of PERICOM

## FH Series Quartz Crystal Legacy NKS2 Series | 2.5 x 2.0mm

• Resistance to Soldering Heat: J-STD-020C Table 5-2 Pb-free

#### **Frequency Range:**

• 12 MHz to 66.0000 MHz (Fundamental)

#### Characteristics at 25°C ±2°C:

- Frequency Calibration Tolerance:  $\pm 10 \text{ppm}, \, \pm 20 \text{ppm}, \, \text{or} \, \pm 30 \text{ppm}$
- Load Capacitance: 7 to 32pF or Series Resonance
- Effective Series Resistance (ESR):
  - 150Ω max (12 to 19.9 MHz)
  - $80\Omega$  max (20 to 29.9 MHz)
  - $60\Omega$  max (30 to 66 MHz)
- Drive Level:  $10\mu$ W typ. ( $100\mu$ W max)
- Shunt Capacitance: 5pF Max

#### **Temperature Range:**

- Operating: -20 to +70°C or -40 to +85°C or -40 to +125°C
- Storage: -55 to +125

#### **Temperature Stability:**

- ±10ppm, ±20ppm, ±30ppm, or ±50ppm (–20 to +70°C)
- ±30ppm, or ±50ppm (-40 to +85°C)
- ±50ppm, or ±70ppm (-40 to 125°C)

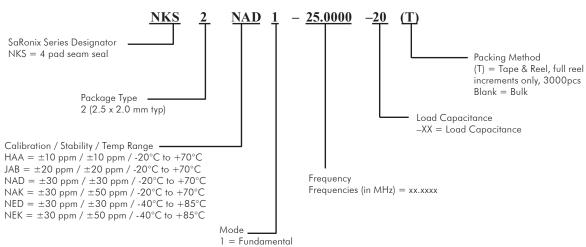
#### Aging at 25°C, First Year:

#### •±3ppm Max

#### **Reflow Temperature:**

•260°C Max, 10 seconds Max

### Legacy Ordering Information - For Reference Only:



#### Part Number Example:

Spec: Freq 20MHz, ±30ppm calib, ±30ppm stab, -20 to +70°C, 16pF, T&R = NKS2NAD1-20.0000-16(T)



# A product Line of Diodes Incorporated

## FH Series Quartz Crystal Legacy NKS2 Series | 2.5 x 2.0mm

#### IMPORTANT NOTICE

DIODES INCORPORATED MAKES NO WARRANTY OF ANY KIND, EXPRESS OR IMPLIED, WITH REGARDS TO THIS DOCUMENT, INCLUDING, BUT NOT LIMITED TO, THE IMPLIED WARRANTIES OF MERCHANTABILITY AND FITNESS FOR A PARTICULAR PURPOSE (AND THEIR EQUIVALENTS UNDER THE LAWS OF ANY JURISDICTION).

Diodes Incorporated and its subsidiaries reserve the right to make modifications, enhancements, improvements, corrections or other changes without further notice to this document and any product described herein. Diodes Incorporated does not assume any liability arising out of the application or use of this document or any product described herein; neither does Diodes Incorporated convey any license under its patent or trademark rights, nor the rights of others. Any Customer or user of this document or products described herein in such applications shall assume all risks of such use and will agree to hold Diodes Incorporated and all the companies whose products are represented on Diodes Incorporated website, harmless against all damages.

Diodes Incorporated does not warrant or accept any liability whatsoever in respect of any products purchased through unauthorized sales channel.

Should Customers purchase or use Diodes Incorporated products for any unintended or unauthorized application, Customers shall indemnify and hold Diodes Incorporated and its representatives harmless against all claims, damages, expenses, and attorney fees arising out of, directly or indirectly, any claim of personal injury or death associated with such unintended or unauthorized application.

Products described herein may be covered by one or more United States, international or foreign patents pending. Product names and markings noted herein may also be covered by one or more United States, international or foreign trademarks.

This document is written in English but may be translated into multiple languages for reference. Only the English version of this document is the final and determinative format released by Diodes Incorporated.

#### LIFE SUPPORT

Diodes Incorporated products are specifically not authorized for use as critical components in life support devices or systems without the express written approval of the Chief Executive Officer of Diodes Incorporated. As used herein:

A. Life support devices or systems are devices or systems which:

1. are intended to implant into the body, or

2. support or sustain life and whose failure to perform when properly used in accordance with instructions for use provided in the labeling can be reasonably expected to result in significant injury to the user.

B. A critical component is any component in a life support device or system whose failure to perform can be reasonably expected to cause the failure of the life support device or to affect its safety or effectiveness.

Customers represent that they have all necessary expertise in the safety and regulatory ramifications of their life support devices or systems, and acknowledge and agree that they are solely responsible for all legal, regulatory and safety-related requirements concerning their products and any use of Diodes Incorporated products in such safety-critical, life support devices or systems, notwithstanding any devices- or systems-related information or support that may be provided by Diodes Incorporated products. Further, Customers must fully indemnify Diodes Incorporated and its representatives against any damages arising out of the use of Diodes Incorporated products in such safety-critical, life support devices or systems.

Copyright © 2016, Diodes Incorporated www.diodes.com