

ITEM :

CRYSTAL OSCILLATOR

TYPE :

DSA221SCL

NOMINAL FREQUENCY :

26.000MHz

SPEC No. :

1XXA26000FHC

Please acknowledge receipt of this specificaiton by signing and returning a copy to us.

	RECEIPT
DATE	
RECEIVED	(signature) (name)



- 1. Device Name VC-TCXO
- 2. Model Name DSA221SCL
- 3. Nominal Frequency 26.000 MHz

4. Mass 0.02g max.

5. Absolute Maximum Ratings

	Item	Symbol	Rating			unit
1	Supply Voltage	Vcc	-0.3~+4.6			V
2	Storage Temperature Range	T_ _{STG}	-40~+85			°C
6. Recommended Operating Conditions						
	Item	Symbol	min.	typ.	max.	unit
1	Supply Voltage	V _{CC}	+2.66	+2.8	+2.94	V
2	Load Impedance (resistance part)	L _{OAD} R	9	10	11	kΩ
	(parallel capacitance)	L _{OAD} C	9	10	11	pF
3	Control Voltage Range	V _{CONT}	+0.5	+1.5	+2.5	V
4	Operable Temperature Range	T _{OPR}	-30	-	+85	°C

7. Electrical Characteristics

 $(T_A=-30 \sim +85^{\circ}C, L_{OAD}R/C=10k\Omega//10pF, V_{CC}=+2.8V, V_{CONT}=+1.5V$ unless otherwise noted)

	Item	Conditions	Limits			unit	Notes
	item	Conditions	min.	typ	max.	unit	Notes
1	Current Consumption		-	-	1.5	mA	
2	Output Level		0.8	-	-	V _{P-P}	1
3	Symmetry	GND level(DC cut)	40/60	-	60/40	%	
4	Harmonics		-	-	-5	dBc	
5	Frequency Stability						
	1.Tolerance	After 2 times reflow			±1.5	nnm	2
		Ref. to nominal frequency	±1.5 ppm		ppm	2	
	2.vs Temperature	T _A =-30~+85°C			±2.0	nnm	
		Ref. to Frequency(T _A =+25°C)	-	-	±2.0	ppm	
	3.vs Supply Voltage	V _{CC} =+2.8V±0.14V	-	-	±0.2	ppm	
	4.vs Load Variation	L _{OAD} _R//C=(10kΩ//10pF)±10%	-	-	±0.2	ppm	
	5.vs Aging	T _A =Room ambient	-	-	±1.0	ppm/year	
6	Start Up Time	@90% of final Vout level	-	-	2.0	ms	
7	Frequency Control						
	1.Control Range	V _{CONT} =+0.5V ~ +2.5V(Ref:+1.5V)	±9	-	±15	ppm	3
	2.Input Resistance		500	-	-	kΩ	
8	SSB Phase Noise	Relative to F0 level offset 1kHz	-	-	-130	dBc/Hz	

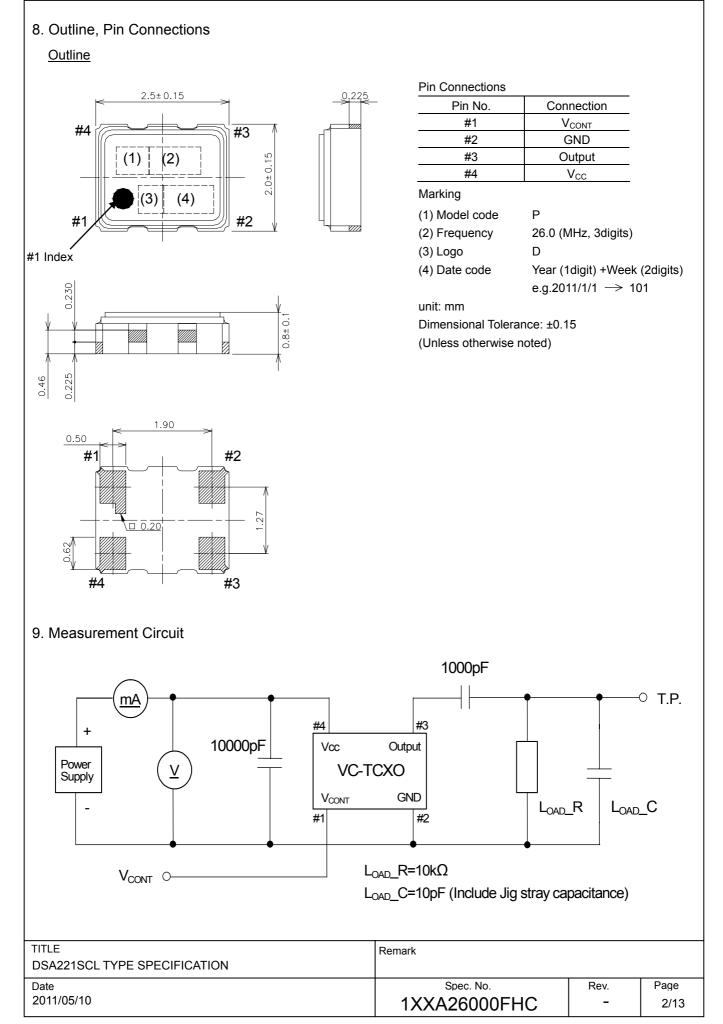
Notes

1. Clipped sine wave (DC-coupled)

2. Please leave after reflow in 2h or more at room ambient.

3. Positive slope (Frequency becomes high in proportion to frequency control voltage.)

TITLE	Remark		
DSA221SCL TYPE SPECIFICATION			
Date	Spec. No.	Rev.	Page
2011/05/10	1XXA26000FHC	-	1/13



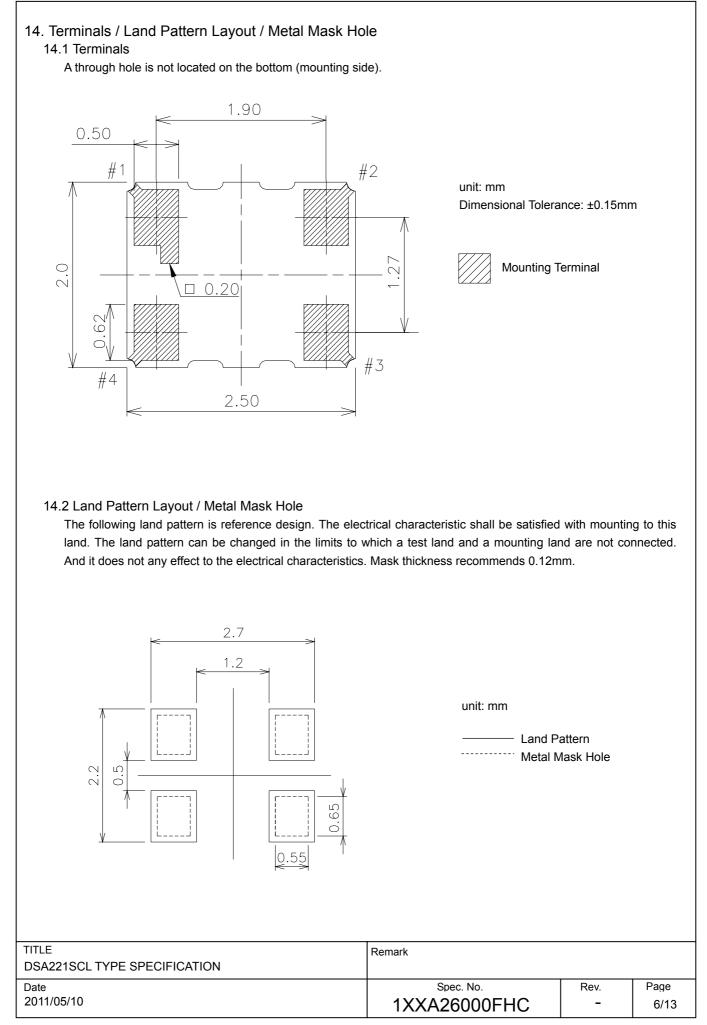
10. Mechanical Characteristics All test is performed after 3 times reflow (Clause.13) except 10.10 (Resistance to soldering heat) Item Description Requirements 1 Drop Natural drop (On concrete) Mounting on the set or test fixture.(Total weight 100g) Height: 150cm df/f=<±1.0ppm Direction : X,Y,Z, 6directions Test cycle : 3cycles Reference specification : EIAJ-ED-4702A Method5 2 Vibration Sweep range : 10~500Hz Sweep speed : 11min/cycle Amplitude : 1.5mm (10~55Hz) Acceleration : 200m/s² (55~500Hz) df/f=<±0.5ppm Direction : X,Y,Z, 3directions Test cycle : 10cycles Reference specification : IEC 60068-2-6 3 Shock Acceleration : 1000m/s² Direction : X,Y,Z, 6directions Duration : 6ms df/f=<±0.5ppm Test cycle : 3cycles/each directions Reference specification : IEC 60068-2-27 PCB bend 4 PWB : t=1.6mm strength Pressure speed : 1.0mm/s df/f=<±0.5ppm Bend width : $1 \rightarrow 2 \rightarrow 3$ mm No visible damage. Duration : 10±1s No leak damage. Reference specification : IEC 60068-2-21 Ue1 5 Adherence nature PWB : t=1.6mm Direction : X.Y. 2directions df/f=<±0.5ppm Pressure : 10N No visible damage. Duration : 10±1s No leak damage. Reference specification : IEC 60068-2-21 Ue3 Pressure : 10N 6 Package strength df/f=<±0.5ppm Duration: 10±1s No mechanical damage. Reference specification : IEC 60068-2-77 No leak damage. 7 Gross leak It is immersed for 3min into +125±5°C Chlorofluorocarbon (CFCs) liquid. No continuous air bubbles. Reference specification : IEC 60068-2-17 8 Fine leak It shall be measured by the helium leak detector after pressurization for 60min by the pressure Less than 1.0×10^{-9} Pa m³/s. of $(3.92\pm0.49) \times 10^5$ Pa in a helium gas atmosphere. Reference specification : IEC 60068-2-17 9 Solderability Solder bath temperature : +245±5°C A new uniform coating of solder Duration: 3±0.3s shall cover a minimum of 95% Reference specification : IEC 60068-2-58 of the surface being immersed. 10 Resistance to 1) Solder iron method soldering heat Bit size : B(q3) Bit temperature : +350±10°C df/f=<±0.5ppm Duration : 3+1/-0s /each terminal dVout=<±0.2VP-P It shall be measured after 2h at room temperature, No visible damage. humidity. Reference specification : IEC 60068-2-20 2) Reflow In refer to temperature profile shown in clause13. df/f=<±1.0ppm $dV_{OUT} = < \pm 0.2V_{P-P}$ Test cycle : 3cycles It shall be measured after 2h at room temperature, No visible damage. humidity. Reference specification : IEC 60068-2-58 TITLE Remark DSA221SCL TYPE SPECIFICATION Date Spec. No. Page Rev. 2011/05/10 1XXA26000FHC _ 3/13

11. Environmental Characteristics All test is performed after 3 times reflow (Clause13) Item Description Requirements 1 Low temperature df/f=<±1.0ppm Temperature : -40±3°C dVout=<±0.2VP-P storage Duration: 1000h It shall be measured after 2h at room temperature. The electrical characteristics humidity. Reference specification : IEC 60068-2-1 Ab are satisfied. 2 High temperature Temperature : +85±2°C df/f=<±1.0ppm storage $dV_{OUT} = < \pm 0.2V_{P-P}$ Duration: 1000h The electrical characteristics It shall be measured after 2h at room temperature, humidity. Reference specification : IEC 60068-2-2 Bb are satisfied. 3 Humidity Temperature : +85±2°C df/f=<±1.0ppm R.H. 85±5% dVout=<±0.2VP-P Duration: 1000h The electrical characteristics It shall be measured after 2h at room temperature. are satisfied. humidity. Reference specification : IEC 60068-2-3 HTB 4 Temperature : +85±2°C df/f=<±1.0ppm Duration: 1000h $dV_{OUT} = < \pm 0.2V_{P-P}$ BIAS : Max value of supply voltage The electrical characteristics It shall be measured after 2h at room temperature, are satisfied. humidity. Reference specification : IEC 60068-2-2 Bb 5 THB Temperature : +40±2°C R.H. 90~95% df/f=<±1.0ppm $dV_{OUT} = < \pm 0.2V_{P-P}$ Duration : 1000h The electrical characteristics BIAS : Max value of supply voltage are satisfied. It shall be measured after 2h at room temperature, humidity. Reference specification : IEC 60068-2-3 6 Thermal shock Thermal shock : $-40\pm3^{\circ}C$: 0.5h \Leftrightarrow $+85\pm2^{\circ}C$: 0.5h df/f=<±1.0ppm Test cycle : 200cycles dV_{OUT}=<±0.2V_{P-P} Shift time : 2~3min The electrical characteristics It shall be measured after 2h at room temperature, are satisfied. humidity. Reference specification : IEC pub.68-2-14.Na 7 ESD Model : Machine Model (MM) V=±200V (C1=200pF, R1=0Ω) df/f=<±1.0ppm Number of times : 3times $dV_{OUT} = < \pm 0.2V_{P-P}$ The electrical characteristics Each terminal except common terminal. are satisfied. (Connect to test terminal) Reference specification : EIA/JESD22-A114 Model : Human Body Model (HBM) V=±1500V (C1=100pF, R1=1500Ω) df/f=<±1.0ppm Number of times : 3times $dV_{OUT} = < \pm 0.2V_{P-P}$ The electrical characteristics Each terminal except common terminal. are satisfied. (Connect to test terminal)

Reference specification : EIA/JESD22-A115

TITLE	Remark		
DSA221SCL TYPE SPECIFICATION			
Date	Spec. No.	Rev.	Page
2011/05/10	1XXA26000FHC	-	4/13

12. Flatness of Termin When the component	nal is placed on the flat surface, the gap	from the connecting terminal shall no $\boxed{1}$ Gap : 0.05mm max.	t exceed 0.05	mm.
13. Reflow Profile				
Temperature	+260°C			
	Time			
	1Preheat+1602Primary Heat+2203Peak+260			
		1		
TITLE DSA221SCL TYPE SPECI	FICATION	Remark		
Date 2011/05/10		Spec. No. 1XXA26000FHC	Rev. –	Page 5/13



15. Packing Condition

- 15.1 Taping package
 - (1) Emboss tape format and dimensions See Fig.1
 - (2) Quantity on reel
 - 2000pcs. max. / reel (3) Taping specification
 - See Fig.2
 - No lack of a product.
 - (4) Reel specification
 - See Fig.3
 - (5) Taping material list See right table.

15.2 Packing

The products packed in the antistatic bag.

*Moisture sensitivity level : IPC/JEDEC Standard J-STD-033 / Level 1

No dry pack required and baking after re-storage is unnecessary.

15.3 Packing box

Max 10 reels/packing box. However, in the case of less than 10 reels, It is contained by any boxes. The space in a box is fill up with a cushion.

15.4 Label detail

A Lot label is put on a reel and a shipping label and Pb-Free label is put on a packing box.

TYPE	(Model Name)	ITEM	(Model Name)	
SPEC NO.	(Spec. Number)	SPEC	(Spec. Number)	
PARTS NO.	(User's Parts Number)	DELIVERY DATE	(Delivery Date)	
LOT NO.	(Lot Number)	Q'TY	(Quantity)	
FREQ.	(Nominal Frequency)	NOTES	(User's Parts Number)	\sim
Q'TY	(Quantity)	DAISHINKU CORF)	Pb-fr
KDS	DAISHINKU CORP.			FD-11

Lot label (Example)

TYPE	XXXXXXXX
SPEC NO.	
PARTS NO.	
LOT NO.	
FREQ	XX.XXX MHz
Q'TY	2000pcs.
KDS 🔆.	Made in Japan

Formation of a lot number

e.g. AH1101041			
<u> </u>	<u>_H_</u>	1101	041
Manufacturing site code	Product code	year/ month/ day	Serial No.

Taping material List

Emboss : PS (Conductivity)

Reel : PS (Conductivity)

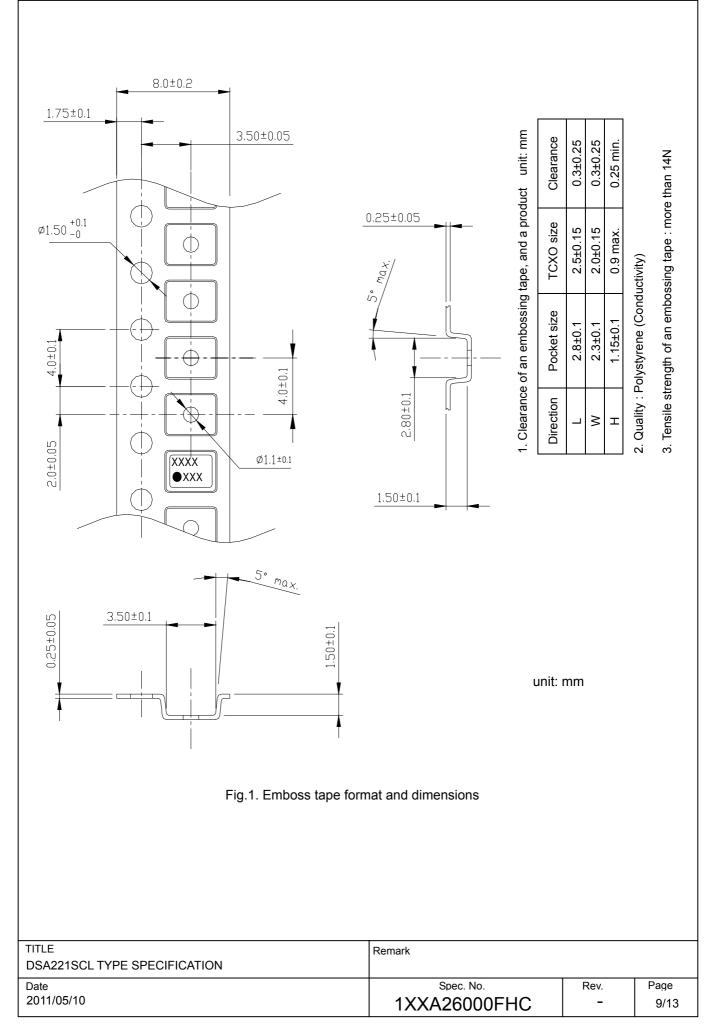
Cover Tape : PET + Olefin Resin (Conductivity)

The notation method of a manufacture year, month, and day. (4digits alphanumeric character)

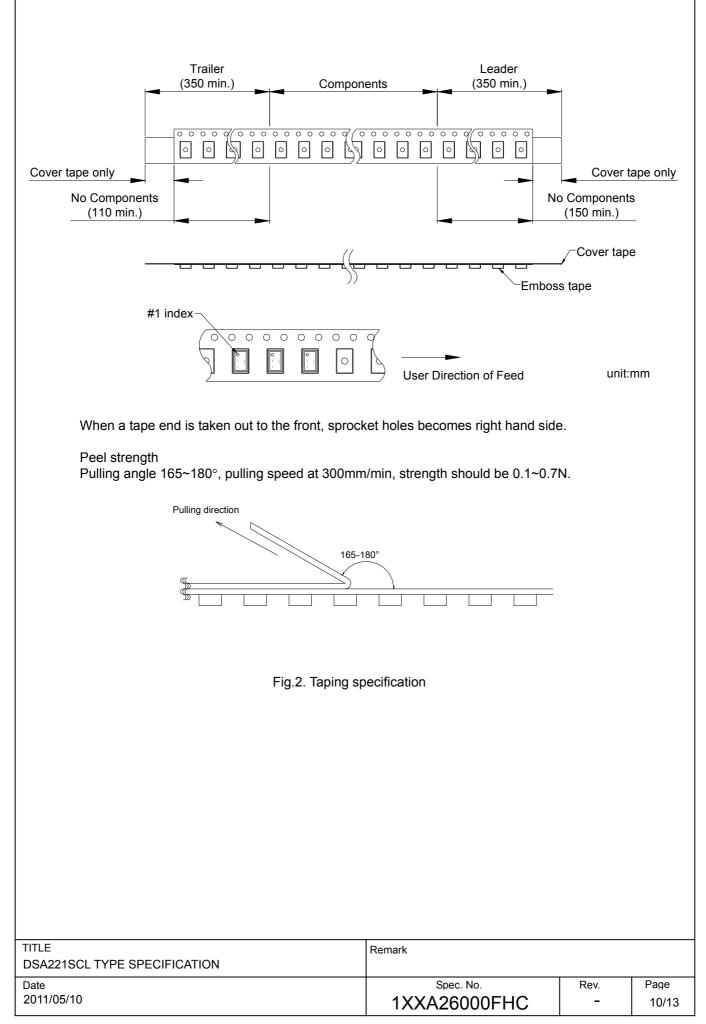
					-				- ·			
Y	MDD		(4digi	ts) e	e.g.) 20	01 <u>1</u> /0 <u>1</u>	<u>/01</u> →	<u>1101</u>				
<u>Y</u> Year			Year	1	digit (l	Last di	git of \	′ear)				
	M		Month	ר ו	digit a	lphanu	Imeric	symbo	ol			
	<u>DD</u>		Day	2	digits	numer	ical ch	aracte	ers of d	lay		
Month	Jan.	Feb.	Mar.	Apr.	May.	Jun.	Jul.	Aug.	Sep.	Oct.	Nov.	Dec.
Symbol	1	2	3	4	5	6	7	8	9	0	Ν	D

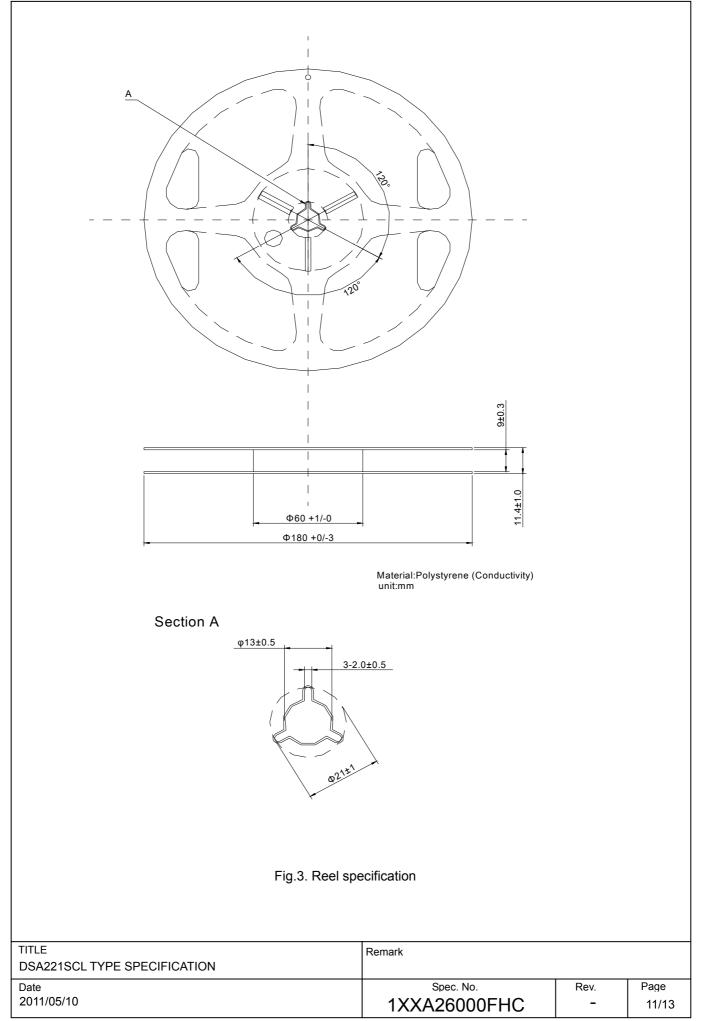
TITLE	Remark		
DSA221SCL TYPE SPECIFICATION			
Date	Spec. No.	Rev.	Page
2011/05/10	1XXA26000FHC	-	7/13

Lot Label				
	Air Cusł	nion		
Antistatic Bag	Pb-free Shippin			7
The product is packed up with the method whic	ch does not	break in the handling by a shippin	g agent.	
TLE SA221SCL TYPE SPECIFICATION	F	Remark		
ate 011/05/10		Spec. No. 1XXA26000FHC	Rev. –	Page 8/13



DM-Z0002: Style-010





16. Notes on mounting and handling

16.1 Storage environment

- (1) The temperature and humidity of a storage place, Please give +5~+40°C and 40~85% as a standard.
- (2) Please use this product within one year from the packing label date of issue.
- (3) Please avoid the place which generates corrosive gas, and the place with much dirt.
- (4) Please keep it in a place with little temperature change.
 - Dew condensation arises owing to a rapid temperature change and solderability becomes bad.
- 16.2 Be cautions to static electricity and high voltage.
- 16.3 This product has sufficient durability to fall and vibration. However, conditions may change to the fall after mounting to a PWB, and vibration. When you should drop on a floor the PWB which mounted the product or too much shock is added. Please use after a performance check.
- 16.4 Please check that the curvature of the substrate at the time of substrate cutting does not affect product. Moreover, especially when a product is near the position of a PWB guide pin, and the position of PWB break, be careful.
- 16.5 The part concerned does not correspond to washing.
- 16.6 Please repair at +260°C in 10s with hot air or +350°C in 5s with solder Iron.

17. Mandatory control

17.1 Ozone-depleting substance

It regulates by the U.S. air purifying method (November, 1990 establishment). ODS of CLASS1 and CLASS2 is not contained or used.

17.2 PBDE, PBBs

PBDE, PBBs are not contained into all the material currently used for this product.

17.3 RoHS

Following material restricted by RoHS is not included or used. Lead, mercury, cadmium, hexavalent , chromium ,PBB and PBDE.

17.4 Law Concerning Examination and Regulation of Manufacture, etc. of Chemical Substances

All the material currently used for this product is based on "Law Concerning Examination and Regulation of Manufacture, etc. of Chemical Substances". It is a registered material.

17.5 Lead

Leads, such as solder, are not used for this product. (Lead Free)

17.6 About the existence of silver and mercury use

The silver of very small quantity is contained in the conductive adhesives used for adhesion of Blank. Moreover, mercury is used. It does not get down.

18. The country of origin / factory name / address

Country of origin:	Japan
Factory name:	DAISHINKU Corp. Tottori Production Div.
Address:	7-3-21 Wakabadai minami, Tottori 689-1112

TITLE	Remark		
DSA221SCL TYPE SPECIFICATION			
Date	Spec. No.	Rev.	Page
2011/05/10	1XXA26000FHC	-	12/13

2011-0586 REVERSION RECORD

Rev. No.	Date	Reason	Contents	Approved	Checked	Drawn
-	2011/05/10	-	Initial Release	M.Yamashita	H.Takase	S.Fujihira